

MSD Washington Township (IN)

Family Survey Spring 2023





Summary

Topic Description	Results	Benchmark
Barriers to Engagement Factors that can create challenges for families to interact with or become involved with their child's school. Survey-takers responded to the question, "How big of a problem are the following issues for becoming involved with your child's current school?"	79% 1 since last survey	20th - 39th percentile compared to others nationally
Family Efficacy How confident families are with regard to key parenting skills.	70% 4 since last survey	20th - 39th percentile compared to others nationally
School Climate Perceptions of the overall social and learning climate of the school.	64% 0 since last survey	20th - 39th percentile compared to others nationally

1,647 responses

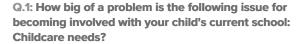


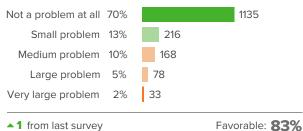


Barriers to Engagement



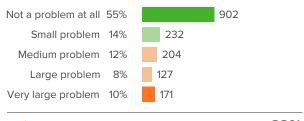
How did people respond?





1 from last survey

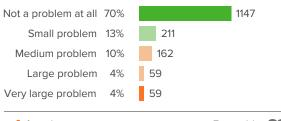
Q.2: How big of a problem is the following issue for becoming involved with your child's current school: **Transportation-related challenges?**



10 from last survey

Favorable: 69%

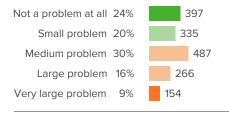
Q.3: How big of a problem is the following issue for becoming involved with your child's current school: Concerns about getting to the school safely?



4 from last survey

Favorable: 83%

Q.4: How big of a problem is the following issue for becoming involved with your child's current school: How busy your schedule is?



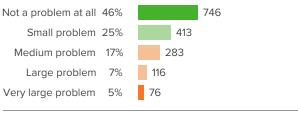
▲ 0 from last survey

Favorable: 45%





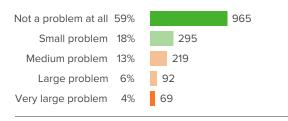
Q.5: How big of a problem is the following issue for becoming involved with your child's current school: School staff seem too busy?



3 from last survey

Favorable: 71%

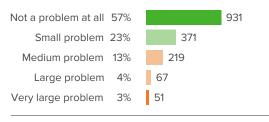
Q.6: How big of a problem is the following issue for becoming involved with your child's current school: You feel unsure about how to communicate with the school?



▲1 from last survey

Favorable: 77%

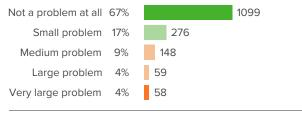
Q.7: How big of a problem is the following issue for becoming involved with your child's current school: The school provides little information about involvement opportunities?



3 from last survey

Favorable: 79%

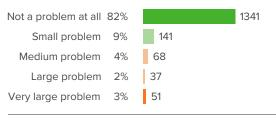
Q.8: How big of a problem is the following issue for becoming involved with your child's current school: The school is not welcoming to parents?



▲ 2 from last survey

Favorable: 84%

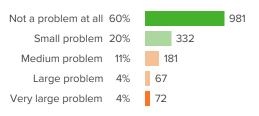
Q.9: How big of a problem is the following issue for becoming involved with your child's current school: The school does not communicate well with people from your culture?



▲1 from last survey

Favorable: 90%

Q.10: How big of a problem is the following issue for becoming involved with your child's current school: You do not feel a sense of belonging with your child's school community?



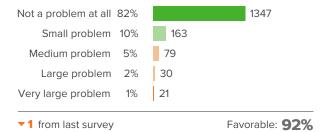
▲ 4 from last survey

Favorable: 80%

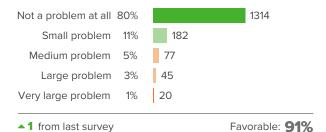




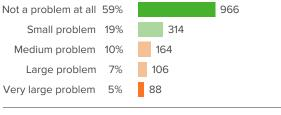
Q.11: How big of a problem is the following issue for becoming involved with your child's current school: Negative memories of your own school experience?



Q.12: How big of a problem is the following issue for becoming involved with your child's current school: Your child does not want you to contact the school?



Q.13: How big of a problem is the following issue for becoming involved with your child's current school: You worry that adults at the school will treat your child differently if you raise a concern?



▲ 1 from last survey

Favorable: 78%



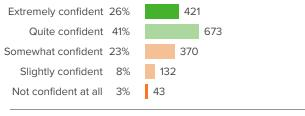


Family Efficacy



How did people respond?

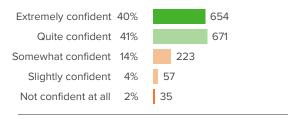
Q.1: How confident are you that you can help your child develop good friendships?



3 from last survey

Favorable: 67%

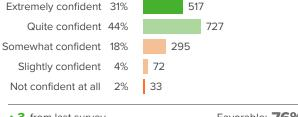
Q.2: How confident are you in your ability to make choices about your child's schooling?



▲ 4 from last survey

Favorable: 81%

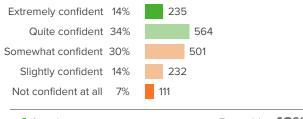
Q.3: How confident are you that you can motivate your child to try hard in school?



3 from last survey

Favorable: 76%

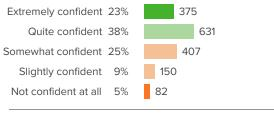
Q.4: How confident are you in your ability to connect with other parents?



▲ 4 from last survey

Favorable: 49%

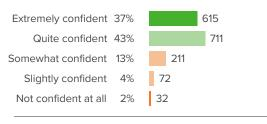
Q.5: How confident are you in your ability to make sure your child's school meets your child's learning needs?



▲ 1 from last survey

Favorable: 61%

Q.6: How confident are you in your ability to support your child's learning at home?

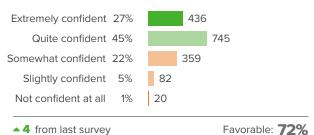


▲ 3 from last survey

Favorable: 81%



Q.7: How confident are you in your ability to help your child deal with his/her emotions appropriately?





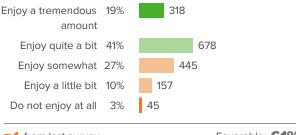


School Climate

Your average	Change
64%	0
1,647 responses	since last survey

How did people respond?

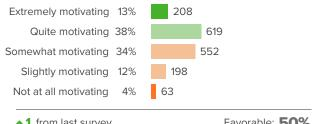
Q.1: To what extent do you think that children enjoy going to your child's school?



▼ 1 from last survey

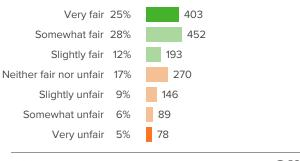
Favorable: 61%

Q.2: How motivating are the classroom lessons at your child's school?



▲ 1 from last survey Favorable: 50%

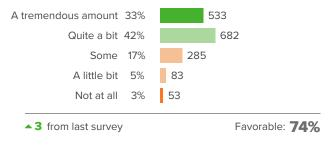
Q.3: How fair or unfair is the school's system of evaluating children?



▼1 from last survey

Favorable: 64%

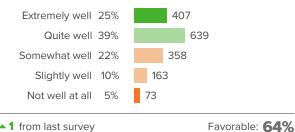
Q.4: How much does the school value the diversity of children's backgrounds?





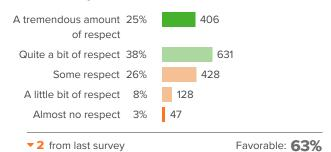


Q.5: How well do administrators at your child's school create a school environment that helps children learn?

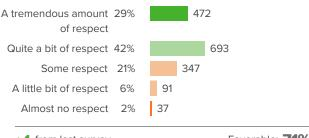


▲1 from last survey

Q.6: Overall, how much respect do you think the children at your child's school have for the staff?



Q.7: Overall, how much respect do you think the teachers at your child's school have for the children?



▲1 from last survey

Favorable: 71%

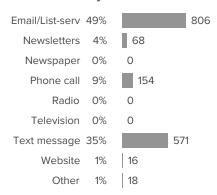




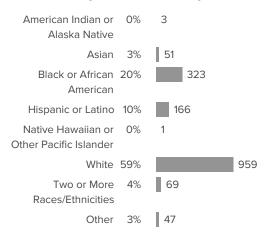
Background Questions

How did people respond?


Q.1: What would be the best way for the school/district to stay in communication with you?



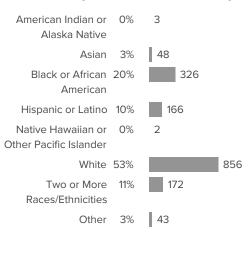
Q.2: What is your race or ethnicity?



Q.3: What grade is your child in?



Q.4: What is your child's race or ethnicity?







Q.5: Please indicate the primary language you speak with your child currently. (Please check only one).



Q.6: Please select the highest level of education you have completed.

Did not attend school	1%	12	
1st grade	0%	3	
2nd grade	0%	6	
3rd grade	0%	4	
4th grade	0%	3	
5th grade	0%	3	
6th grade	1%	22	
7th grade	0%	1	
8th grade	1%	12	
9th grade	1%	17	
10th grade	1%	15	
11th grade	1%	9	
Graduated from high school	8%	129	
1 year of college	4%	68	
2 years of college	8%	131	
3 years of college	5%	75	
Graduated from a 4- year college	29%		481
Some graduate school	6%	100	
Completed graduate school	33%		545