



REITANO

Washington Township Secondary Schools													
	Midpoint of Construction	2019 Cost (Q4-2019)	Total Project Cost (Inflation)	2016 Allocation	2020 Referendum (Includes Inflation)	Inflation %							
Centralized Services (Operations/Transportation)	2023-Q1	\$15,813,000	\$18,800,000	\$0	\$18,800,000	18.89%							
CEC & Hilltop Preschool	2021-Q4	\$17,439,000	\$19,398,000	\$3,410,000	\$15,988,000	11.24%							
North Central High School	2023-Q1	\$136,709,000	\$162,537,000	\$34,516,000	\$128,021,000	18.89%							
J. Everett Light Career Center	2023-Q1	\$17,090,000	\$20,317,000	\$7,247,000	\$13,070,000	18.89%							
Eastwood Middle School	2020-Q4	\$9,398,000	\$9,912,000	\$0	\$9,912,000	5.47%							
New Northview Middle School	2021-Q3	\$65,764,711	\$72,187,000	\$18,783,000	\$53,404,000	9.77%							
Westlane Middle School	2020-Q4	\$10,243,524	\$10,805,000	\$0	\$10,805,000	5.47%							
	TOTAL	\$272,457,235	\$313,956,000	\$63,956,000	\$250,000,000								

Costs are inclusive of all hard construction costs, soft costs, and inflation

Inflation rate is calculated based on the mid point of construction using the Turner Building Cost Index.

Inflation was calculated based on 1.34% compounded quarterly resulting in a total inflation between 5.47% and 18.89% for Secondary Schools

			<b>2019</b> 34512341234512341234123512													2020									202			2022		20	23		202	4	20	)25
Cocondom: Coboolo	2 3	341234	51234	41234	5123	4123	4123	35123	4 2 3 4	55123	34 12	34 13	2345	1234	1																					
Secondary Schools																										rt Ort	Ort	ort Ort		t Ort	Ort	ort Or	t Ort C	ort Ort	Ort Ort	Ort
	Aμ	oril May	June	e July	Aug	g Sept	t Oc	t Nov	Dec	. Jan	n Fel	b	Mar	Apr	Мау	June	July	Aug.	Sep	ot O	ct. N	ov D	ec	1	2	3 4	1	2 3	4 1	2	3	4 1	2	3 4	Qrt. Qrt. 1 2	3
						-		_																												
North Central High School						_	-								_																					
IIc - North Central Project Definition				- <b>ם</b> י	Project	Definiti	io																													
IIc - North Central Final Design										Prog	rammin	g SD	- Sche	m Des		FD - Fir	nal Des	sign																		
IIc - North Central Construction Documents																				CD	) - Coi	nstruc	tion I	Doc												
IIc - North Central Construction																								_		nstruct	ion		i.							
New Northview Middle School																								- 17						97 Q						
IIIc - Northview Project Definition				- <b>ם</b> י	Project	Definiti	io								1																					
IIIc - Northview Final Design (Timing TBD)															SD		FD																			
IIIc - Northview Construction Documents (Timing TBD)																			CD			CC	MPLE	ETE FI	ELDS											
IIIc - Northviw Construction																					BIC		-	RUCTI	_			6								
JEL																					200							111								
IIIc - JEL Project Definition				- D	Project	Definiti	io																													
IIIc - JEL Final Design (Timing TBD)																							5	SD	FD											
IIIc - JEL Construction Documents (Timing TBD)																											CD									
IIIc - JEL Construction																												BID	Constru	ction		-96				
Preschool (CEC/Hilltop)														5																						
IIIc - CEC/Preschool Project Definition				- םי	Project	Definiti	io							- p	SD		FD		1																	
IIIc - CEC/Preschool Final Design (Timing TBD)														e																						
IIIc - CEC/Preschool Construction Documents (Timing TBD)														efer					CD																	
IIIc - CEC/Preschool Construction														Rei								BIC	D	Co	nstruc	tion			812 B							
Operations Service Center						_																														
IIIc - Operations Project Definition				- םי	Project	Definiti	io	Referer	ndum														5	SD												
IIIc - Operations Final Design (Timing TBD)								Plann																F	D											
IIIc - Operations Construction Documents (Timing TBD)																									С	D										
IIIc - Operations Construction																										2	BID	Const	ruction							
Eastwood Middle School																																				
IIIc - Eastwood Project Definition				- <mark>ם</mark> י	Project	Definiti	io								1																					
IIIc - Eastwood Final Design (Timing TBD)																	FD																			
IIIc - Eastwood Construction Documents (Timing TBD)																			CD																	
IIIc - Eastwood Construction - 2020 Scope																					BIC	Con	struct	tion	- 31											
IIIc - Eastwood Construction - 2016 Scope																																				
Westlane Middle School																																				
IIIc - Westlane Project Definition				- <mark>םי</mark>	Project	Definiti	io																													
IIIc - Westlane Final Design (Timing TBD)															1		FD																			
IIIc - Westlane Construction Documents (Timing TBD)															1				CD																	
IIIc - Westlane Construction - 2020 Scope																					BIC			<u> </u>												
IIIc - Westlane Construction - 2016 Scope					_							_						_		_																
	_														-																					

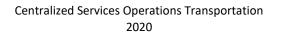


Centralized Services (Operations/Transportation) Project Costs													
Assessment Score		Goo	d (A)			Avera	ge (C)			Poo	r (F)		
	а	b	С	d	а	b	с	d	а	b	С	d	
Code	Capacity/ Educational Effectiveness	Safety, Security and Code Compliance	Healthy Learning Environment	Technology	Capacity/ Educational Effectiveness	Safety, Security and Code Compliance	Healthy Learning Environment	Technology	Capacity/ Educational Effectiveness	Safety, Security and Code Compliance	Healthy Learning Environment	Technology	Scope Totals
AR-16	\$0	\$0	\$0	\$0	\$0	\$0	\$0	\$0	\$0	\$0	\$0	\$0	\$0
ASU-20	\$0	\$0	\$0	\$0	\$0	\$0	\$0	\$0	\$0	\$0	\$0	\$0	\$0
AS-20	\$0	\$0	\$0	\$0	\$0	\$0	\$0	\$0	\$7,200,000	\$7,539,000	\$625,000	\$449,000	\$15,813,00
AF-20	\$0	\$0	\$0	\$0	\$0	\$0	\$0	\$0	\$0	\$0	\$0	\$0	\$0
Code Totals	\$0	\$0	\$0	\$0	\$0	\$0	\$0	\$0	\$7,200,000	\$7,539,000	\$625,000	\$449,000	
Assessment Totals	\$0 \$0 \$15,813,000												
Project Total Before Inflation	\$15 813 000												









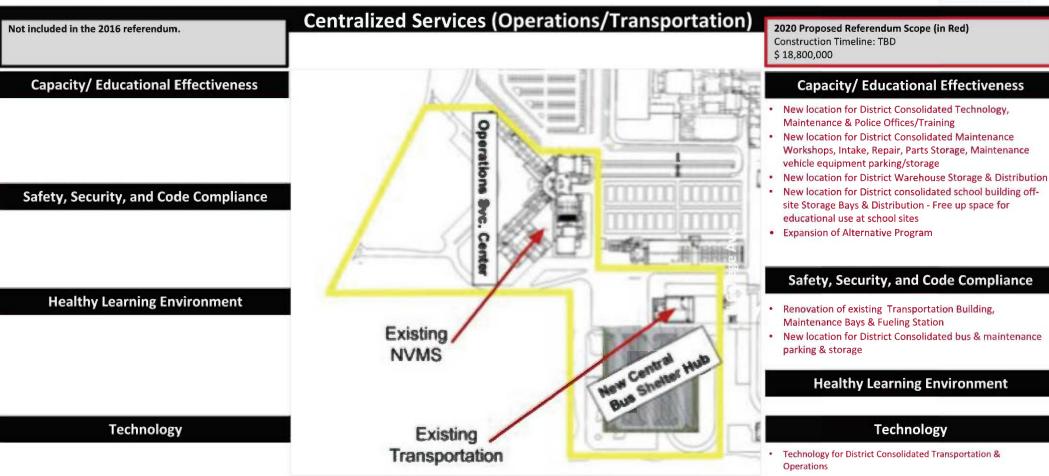


### Centralized Services (Operations/Transportation) Project Scope List

WASHINGTO TOWNSHIP SCHOOL	N 8					oso (27 jqol 🎎
Project #	Assessment	Code	Scope Description	Project Description	Basel	ine (2019)
		N			Recommended	Removed
OTF-01			AR-16		\$0	
OTF-201	Poor (F)	а	AS-20	Renovate for District Consolidated Technology, Maintenance, Police Offices/Training, District Consolidated Maintenance Workshops, Intake, Repair, Parts Storage, Maintenance vehicle equipment parking/storage, District Tech Hub - District Technology Intake, setup, repair, distribution, storage hub, District Warehouse Storage & Distribution, District consolidated school building off-site Storage Bays & Distribution - Free up space for educational use at school sites	\$7,200,000	
OTF-300	Poor (F)	b	AS-20	Sitework for Consolidated Transportation - Includes Bus Canopies	\$6,639,000	
OTF-111	Poor (F)	b	AS-20	General Conditions/General Requirements	\$900,000	
OTF-108	Poor (F)	C	AS-20	Existing Transportation Center - Mechanical & Controls	\$142,000	
OTF-109	Poor (F)	С	AS-20	Existing Transportation Center - Update Lighting to LED	\$433,000	
OTF-110	Poor (F)	С	AS-20	Existing Transportation Center- Plumbing Fixture for Restrooms and Showers	\$50,000	
OTF-207	Poor (F)	d	AS-20	Technology for - District Consolidated Services	\$266,000	
OTF-107	Poor (F)	d	AS-20	Existing Transportation Center- Technology Upgrades	\$183,000	









				CE	EC & Hillto	op Presch	nool Proje	ct Costs					
Assessment Score		Goo	d (A)			Avera	ge (C)			Poo	or (F)		
	а	b	С	d	а	b	С	d	Га	b	С	d	
Code	Capacity/ Educational Effectiveness	Safety, Security and Code Compliance	Healthy Learning Environment	Technology	Capacity/ Educational Effectiveness	Safety, Security and Code Compliance	Healthy Learning Environment	Technology	Capacity/ Educational Effectiveness	Safety, Security and Code Compliance	Healthy Learning Environment	Technology	Scope Totals
AR-16	\$0	\$0	\$0	\$0	\$0	\$0	\$0	\$0	\$3,410,000	\$0	\$0	\$0	\$3,410,000
ASU-20	\$0	\$0	\$0	\$0	\$0	\$0	\$40,000	\$493,000	\$0	\$0	\$1,762,000	\$0	\$2,295,000
AS-20	\$0	\$0	\$0	\$0	\$1,893,000	\$0	\$0	\$0	\$9,137,000	\$0	\$0	\$704,000	\$11,734,000
AF-20	\$0	\$0	\$0	\$0	\$0	\$0	\$0	\$0	\$0	\$0	\$0	\$0	\$0
Code Totals	\$0	\$0	\$0	\$0	\$1,893,000	\$0	\$40,000	\$493,000	\$12,547,000	\$0	\$1,762,000	\$704,000	
Assessment Totals	\$0 \$2,426,000 \$15,013,000												
Project Total Before Inflation	\$17.439.000												











### CEC & Hilltop Preschool Project Scope List

WASHING TOWNSHIP SC			Scope	SCHMDT comm		27 JGOL
Project #	Assessment Score	Code	Description	Project Description	Baselin	e (2019)
		- Y			Recommended	Removed
CEC-01	Poor (F)	а	AR-16	Hilltop Funds for Developmental Preschool Construction	\$3,410,000	
CEC-100	Average (C)	а	AS-20	New 2nd Floor addition/Renovation		\$2,095,000
CEC-105	Average (C)	а	AS-20	Future 4 Classrooms		\$2,701,000
CEC-106	Average (C)	а	AS-20	Serving Equipment only		\$40,000
CEC-107	Average (C)	а	AS-20	General Conditions/General Requirements	\$1,893,000	
CEC-101	Poor (F)	а	AS-20	Create New Cafeteria/Kitchen		\$1,542,000
CEC-102	Poor (F)	а	AS-20	Renovate 1st Floor of CEC for Preschool		\$1,180,000
CEC-103	Poor (F)	а	AS-20	Add New Developmental Preschool to CEC	\$7,510,000	
CEC-300	Poor (F)	а	AS-20	Add Parking and Bus Drop-off/Delivery to North	\$1,154,000	
CEC-301	Poor (F)	а	AS-20	Hard surface Playground - Room for Expansion	\$179,000	
CEC-302	Poor (F)	а	AS-20	Playground - Equipment/Soft surface - Room for Expansion	\$294,000	
CEC-104	Poor (F)	d	AS-20	Technology for Developmental Preschool Addition to CEC	\$704,000	
CEC-212	Average (C)	С	ASU-20	Fire Alarm System Upgrades		\$102,000
CEC-213	Average (C)	С	ASU-20	Repaint entry columns and soffit		\$10,000
CEC-215	Average (C)	с	ASU-20	Replace 50% Acoustical Ceiling Tile Throughout Building	\$40,000	
CEC-217	Average (C)	С	ASU-20	New finish on all Walls in Building- 50/50 VWC and Paint		\$176,000
CEC-219	Average (C)	с	ASU-20	Repaint handrails on interior stairs		\$10,000
CEC-214	Average (C)	d	ASU-20	Technology Improvements	\$493,000	
CEC-200	Poor (F)	c	ASU-20	Update lighting from fluorescent to LED	\$279,000	
CEC-201	Poor (F)	С	ASU-20	Add SPD at panels	\$102,000	
CEC-202	Poor (F)	c	ASU-20	Add Water Softener- whole building		\$21,000
CEC-203	Poor (F)	с	ASU-20	Replace faucets and flush valves trim		\$43,000
CEC-204	Poor (F)	c	ASU-20	Add PRV- pressure regulating valve- to domestic water service	\$14,000	
CEC-205	Poor (F)	С	ASU-20	Replace heat pumps only (ductwork remains)- replace controls w/4 pipe system	\$225,000	
CEC-206	Poor (F)	с	ASU-20	Replace DOAS AHU and re-program controls- reqs piping condenser water to mech Mezz	\$470,000	
CEC-207	Poor (F)	С	ASU-20	Remove PRV on hot water system	\$20,000	
CEC-208	Poor (F)	С	ASU-20	Replace Cooling Tower with Chiller (partial cost/remaining in Preschool)	\$266,000	
CEC-209	Poor (F)	c	ASU-20	Replace top level controller bCX9640 with AS-P Ecostructure Controller	\$25,000	
CEC-210	Poor (F)	c	ASU-20	New CRAC Units for two (2) MDF/IDF Rooms	\$66,000	
CEC-211	Poor (F)	c	ASU-20	Replace Vinyl on Operable Partitions	\$39,000	
CEC-216	Poor (F)	c	ASU-20	Replace Carpeting	\$196,000	
CEC-218	Poor (F)	c	ASU-20	Replace two exterior HM doors and frames, Repair Rust at HM OHD Frames	\$33,000	
CEC-220	Poor (F)	С	ASU-20	Miscellaneous Gutter and Downspout Repair	\$27,000	



2016 Referendum Scope (in Black) Construction Timeline: 2021-2023 \$ 3,410,000

#### **Capacity/ Educational Effectiveness**

Hilltop Developmental preschool program and 2016 funding to transition to new site

### Safety, Security, and Code Compliance

Hilltop Developmental preschool program and 2016 funding to transition to new site

### **Healthy Learning Environment**

Hilltop Developmental preschool program and 2016 funding to transition to new site

### Technology

Hilltop Developmental preschool program and 2016 funding to transition to new site

### **CEC & Hilltop Preschool**



Proposed new site for Developmental Preschool



2020 Proposed Referendum Scope (in Red) Construction Timeline: TBD \$ 15,988,000

### **Capacity/ Educational Effectiveness**

- · Convert existing spaces to accommodate the growth of Developmental Preschool programs
- Parking and drive expansion for expanded programs (Preschool & CEC)

### Safety, Security, and Code Compliance

- Renovations to safety and security to meet code requirements (CEC & Preschool)
- Create secure entry into community spaces (CEC) .
- Interior and exterior signage upgrades (Preschool & CEC)

### **Healthy Learning Environment**

- Mechanical & Partial Plumbing upgrades (CEC)
- (Partial CEC)Electrical upgrades (CEC)
- LED lighting upgrades (CEC)

- New

Preschool

- Gutter & soffit repairs (CEC)
- . Finish upgrades (walls, floors & operable partitions) (Partial CEC)
- Upgrade furniture, fixtures, and equipment (Partial Preschool & CEC)
- New Playground (Preschool)

### Technology

 Additional equipment -network and security infrastructure (Preschool & CEC)



North Central High School Project Costs													
Assessment Score		Goo	d (A)			Averaç	ge (C)			Poor	(F)		
	а	b	С	d	а	b	C	d	а	b	С	d	
Code	Capacity/ Educational Effectiveness	Safety, Security and Code Compliance	Healthy Learning Environment	Technology	Capacity/ Educational Effectiveness	Safety, Security and Code Compliance	Healthy Learning Environment	Technology	Capacity/ Educational Effectiveness	Safety, Security and Code Compliance	Healthy Learning Environment	Technology	Scope Totals
AR-16	\$0	\$0	\$0	\$0	\$12,654,000	\$1,516,000	\$5,574,000	\$951,000	\$5,439,000	\$1,175,000	\$1,122,000	\$599,000	\$29,030,000
ASU-20	\$0	\$0	\$0	\$0	\$15,099,000	\$29,000	\$414,000	\$0	\$0	\$7,657,000	\$6,038,000	\$0	\$29,237,000
AS-20	\$0	\$0	\$0	\$1,533,000	\$32,698,000	\$967,000	\$5,614,000	\$3,611,000	\$688,000	\$9,562,000	\$6,245,000	\$126,000	\$61,044,000
AF-20	\$0	\$0	\$0	\$0	\$959,000	\$0	\$0	\$0	\$0	\$14,083,000	\$2,356,000	\$0	\$17,398,000
Code Totals	\$0	\$0	\$0	\$1,533,000	\$61,410,000	\$2,512,000	\$11,602,000	\$4,562,000	\$6,127,000	\$32,477,000	\$15,761,000	\$725,000	
Assessment Totals	\$1,533,000 \$80,086,000 \$55,090,000												
Project Total Before Inflation	\$136709.000												









# North Central High School Project Scope List

Project #	Assessment	Code	Scope Description	Project Description	Baseline	(2019)
					Recommended	Removed
NCH-01	Average (C)	а	AR-16	Convert Extra Departmental Space into Classroom Space	\$1,195,000	
NCH-02	Average (C)	а	AR-16	Renovate Art - Partial	\$856,000	
NCH-03	Average (C)	а	AR-16	Expand and Relocate Special Education	\$2,069,000	
NCH-05	Average (C)	a	AR-16	Performing Arts Additions and Renovations	\$2,899,000	
NCH-06	Average (C)	а	AR-16	Expand Student Services	\$1,127,000	
NCH-07	Average (C)	a	AR-16	Update Information Center for 21st Century Learning	\$3,233,000	
NCH-08	Average (C)	а	AR-16	Create 1st Floor Informal Learning Commons	\$273,000	
NCH-09	Average (C)	а	AR-16	Update and Reconfigure Science Labs	\$1,002,000	
NCH-04	Poor (F)	а	AR-16	Cafeteria and Serving Line Renovation	\$5,439,000	
NCH-15	Average (C)	b	AR-16	Replace Exterior Site Lighting	\$266,000	
NCH-100	Average (C)	b	AR-16	General Conditions/General Requirements 16 Scope	\$1,250,000	
NCH-10	Poor (F)	b	AR-16	Create Secure Entry @ Existing Entry	\$702,000	
NCH-11	Poor (F)	b	AR-16	Add and Improve Security Cameras	\$473,000	
NCH-14	Average (C)	с	AR-16	Replace Lighting in both North & South Gyms	\$86,000	
NCH-17	Average (C)	С	AR-16	Renovate Main Auditorium and Stage	\$4,009,000	
NCH-18	Average (C)	С	AR-16	Renovate Performance Classroom	\$1,479,000	
NCH-13	Poor (F)	c	AR-16	Replace Boilers - 4 Total	\$1,122,000	
NCH-21	Average (C)	d	AR-16	Technology Improvements for Infrastructure and Classroom Technology	\$951,000	
NCH-12	Poor (F)	d	AR-16	Intercom System Improvements	\$599,000	
NCH-110	Average (C)	а	AS-20	Performing Arts Additions and Renovations	\$12,379,000	
NCH-113	Average (C)	а	AS-20	General Conditions/General Requirements 20 Scope	\$4,118,000	
NCH-311	Average (C)	а	AS-20	South Athletic Field Parking Lot		\$750,000
NCH-322	Average (C)	a	AS-20	Wrestling Room and West Gym Addition	\$15,138,000	
NCH-324	Average (C)	a	AS-20	Convert Cardio Room to Classrooms/Meeting Rooms/Cardio + New Restrooms	\$847,000	
NCH-325	Average (C)	a	AS-20	North Gym - Bleacher Refurbishment	\$146,000	
NCH-338	Average (C)	а	AS-20	North Gym Coaches Offices Renovation	\$70,000	
NCH-323	Poor (F)	а	AS-20	Convert Wrestling Room to Locker Rooms	\$688,000	
NCH-107	Average (C)	b	AS-20	Replace Existing Cross Corridor Doors & Storefront	\$967,000	
NCH-101	Poor (F)	b	AS-20	Remaining Renovation to complete Art, Student Services, Science, Relocation of Admin & Vistitor Secure Entry	\$4,988,000	
NCH-326	Poor (F)	b	AS-20	Refinish Gym floors - Both Gyms	\$331,000	
NCH-327	Poor (F)	b	AS-20	OPTION 2: Replace Bleachers in North Gym (Plastic) 3,050 people		\$1,255,000
NCH-328	Poor (F)	b	AS-20	Replace Bleachers in South Gym (Plastic) 250 people	\$115,000	
NCH-332	Poor (F)	b	AS-20	Renovate 1st Floor Locker Rooms	\$2,325,000	
NCH-333	Poor (F)	b	AS-20	Allowance to Repair Tile in Natatorium Deck and Pool	\$27,000	
NCH-340	Poor (F)	b	AS-20	Renovate 2nd Floor Locker Rooms	\$1,776,000	
NCH-341	Poor (F)	b	AS-20	New Pool Bulkhead (10 Lanes)		\$207,000
NCH-16	Average (C)	С	AS-20	Replace carpeting and wall coverings in corridors	\$2,295,000	
NCH-106	Average (C)	c	AS-20	Replace Lighting in Corridors	\$1,902,000	
NCH-108	Average (C)	с	AS-20	Replace Ceiling In Corridors	\$875,000	
NCH-339	Average (C)	с	AS-20	Renovate JROTC and Dance - HVAC, Lighting, Paint	\$542,000	
NCH-104	Poor (F)	С	AS-20	Roof Replacement - (Will still be under Warranty)		\$2,629,000
NCH-111	Poor (F)	с	AS-20	Kitchen Renovation	\$5,362,000	
NCH-330	Poor (F)	C	AS-20	Paint North & South Gyms	\$108,000	
NCH-331	Poor (F)	C	AS-20	Replace HVAC in South Gym - Includes Exposing & Painting Ceiling	\$616,000	

POWERS



# North Central High School Project Scope List

Project #	Assessment	Code	Scope Description	Project Description	Baseline	(2019)
					Recommended	Removed
NCH-335	Poor (F)	С	AS-20	Allowance - Natatorium Heater - Replace Pumps	\$93,000	
NCH-336	Poor (F)	с	AS-20	Repair Natatorium Roof/Soffit	\$66,000	
NCH-109	Good (A)	d	AS-20	Technology for Building Addition	\$1,533,000	
NCH-20	Average (C)	d	AS-20	Technology Improvements for Infrastructure and Classroom Technology	\$3,611,000	
NCH-329	Poor (F)	d	AS-20	Replace PA Systems in Both Gyms	\$106,000	
NCH-334	Poor (F)	d	AS-20	Replace Natatorium Scoreboard	\$20,000	
NCH-215	Average (C)	а	ASU-20	Replace computer casework in Computer labs (4 w/ 30 students each) and "Printer" room (1 w/ 25 If of casework)		\$109,000
NCH-216	Average (C)	а	ASU-20	Replace reception desks @ Main entry & guidance (3)		\$104,000
NCH-313	Average (C)	а	ASU-20	South Football Parking and New Circulation Drive	\$1,013,000	
NCH-315	Average (C)	а	ASU-20	Student Parking Lot	\$2,863,000	
NCH-316	Average (C)	а	ASU-20	Parent Drop Off with area usable for Band Practice	\$1,810,000	
NCH-317	Average (C)	а	ASU-20	North Visitor Parking Lot	\$920,000	
NCH-319	Average (C)	a	ASU-20	Parking Lot - North of Tennis Courts	\$1,259,000	
NCH-320	Average (C)	а	ASU-20	West Staff Parking Lot	\$2,079,000	
NCH-342	Average (C)	а	ASU-20	Create Parking Lot over Existing Warehouse	\$2,249,000	
NCH-343	Average (C)	а	ASU-20	Staff/Tennis Parking Lot	\$1,780,000	
NCH-352	Average (C)	а	ASU-20	Parking Lot North of JEL	\$1,126,000	
NCH-202	Average (C)	b	ASU-20	Rework Storefront at Elevator Alcove for Delivery Access	\$29,000	
NCH-207	Average (C)	b	ASU-20	Replace room signage - Moved to Soft Cost		\$521,000
NCH-200	Poor (F)	b	ASU-20	Add Security Film on New Vestibule Storefront	\$51,000	
NCH-201	Poor (F)	b	ASU-20	Renovate Sloped Lecture Labs - Remove Slope		\$287,000
NCH-210	Poor (F)	b	ASU-20	Replace Media Center Stair Rail w/Accessible Guard & Hand rails	\$38,000	
NCH-300	Poor (F)	b	ASU-20	Site Improvements (Parking lots, Drainage, Traffic Flow)	\$1,275,000	
NCH-318	Poor (F)	b	ASU-20	One Wave Bus parking	\$6,293,000	
NCH-204	Average (C)	С	ASU-20	Replace Doors to Auditorium with Sound Doors	\$199,000	
NCH-205	Average (C)	c	ASU-20	Replace Finishes in Existing Elevator	\$7,000	
NCH-209	Average (C)	С	ASU-20	Infill Recessed Walk-off Mats at Entries. Replace w/ Walk-off Carpet	\$44,000	
NCH-211	Average (C)	c	ASU-20	Replace Mis-matched Glazing in Existing Storefront	\$98,000	
NCH-214	Average (C)	С	ASU-20	Update Corridor - Finish Upgrades	\$66,000	
NCH-203	Poor (F)	с	ASU-20	Replace Rusted Metal accent ceiling in Cafeteria - This is included in overall Cafeteria Renovation Number		\$208,000
NCH-208	Poor (F)	С	ASU-20	Replace Window Screens – Approx. 10% Needed	\$17,000	
NCH-213	Poor (F)	С	ASU-20	Replace Damaged Corridor Lockers – Approx. 50% Needed	\$208,000	
NCH-217	Poor (F)	С	ASU-20	HVAC Upgrades & Controls (Not including Boiler Replacement)	\$5,813,000	
NCH-344	Average (C)	а	AF-20	Softball Turf Upgrade		\$996,000
NCH-345	Average (C)	а	AF-20	Baseball Turf Upgrade		\$1,328,000
NCH-346	Average (C)	а	AF-20	Soccer Field Turf Upgrade (1 Field)		\$1,328,000
NCH-347	Average (C)	a	AF-20	Soccer Field Turf Upgrade (1 Field)		\$1,328,000
NCH-350	Average (C)	а	AF-20	Renovation for Gym Visitor Locker Rooms	\$543,000	
NCH-351	Average (C)	а	AF-20	Renovate for All Season Practice - (Was the Renovation of Bus Maintenance - Alternate location)	\$416,000	
NCH-337	Poor (F)	а	AF-20	Upgrade Existing Weight Room and Weight Room PE Locker Rooms		\$1,013,000
NCH-349	Poor (F)	а	AF-20	Additional Football Visitor Bleachers (500 Seats)		\$199,000
NCH-309	Good (A)	b	AF-20	Baseball Softball soccer plaza		\$776,000

POWERS



### North Central High School Project Scope List

WASHINGTON TOWNSHIP SCHOOLS

SCHMIDT	Powers	9	KD SO	27	JQOL	REITANO

Project #	Assessment	Code	Scope Description	Project Description	Baseline	9 (2019)
					Recommended	Removed
NCH-301	Poor (F)	b	AF-20	Softball Field Improvements	\$605,000	
NCH-302	Poor (F)	b	AF-20	Baseball Field Improvements	\$595,000	
NCH-303	Poor (F)	b	AF-20	Soccer Field Improvements	\$664,000	
NCH-304	Poor (F)	b	AF-20	Lacrosse/Practice Football Fields Improvements		\$804,000
NCH-305	Poor (F)	b	AF-20	Tennis Facility Improvements - Exterior Courts	\$2,659,000	
NCH-306	Poor (F)	b	AF-20	Main Football Stadium Improvements and Locker Building	\$9,560,000	
NCH-307	Poor (F)	b	AF-20	Cross Country Improvements		\$80,000
NCH-308	Poor (F)	b	AF-20	Far East Fields Improvements		\$664,000
NCH-321	Poor (F)	С	AF-20	Existing Tennis House Upgrades		\$1,904,000
NCH-348	Poor (F)	C	AF-20	Concession Building & Elevator (Below Pressbox)	\$2,356,000	



2016 Referendum Scope (in Black) Construction Timeline: 2021–2025 \$ 34,516,000

#### **Capacity/ Educational Effectiveness**

- Reduce size of departmental offices and convert extra space into instructional space (Partial)
- Expansion and relocation of Art and Special Education Classrooms
- Cafeteria and serving line renovations
- Performing arts additions and renovations (Partial)
- Expand student services
- Update Information Center for 21<sup>st</sup> century learning
- · Create second floor informal learning commons
- Update and reconfigure Science Labs (Partial)

### Safety, Security, and Code Compliance

- Renovations to create a secure entrance
- Add and improve security cameras
- Intercom system improvements

### **Healthy Learning Environment**

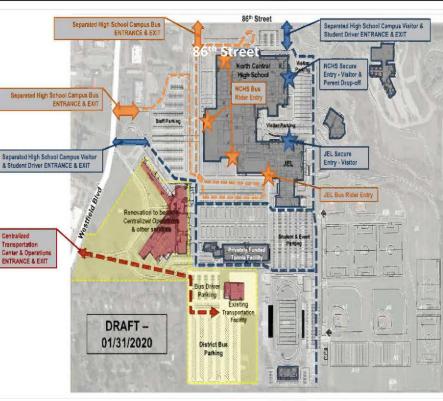
- Replace boilers
- Replace lighting in gyms
- Replace exterior site lighting
- Replace carpeting and wall coverings in corridors (Partial)
- Renovate main Auditorium and stage
- Renovate Performance Classroom
- Furniture upgrades (Partial)

### Technology

 Technology improvements for infrastructure, equipment and classroom technology (Partial)

Items in red removed due to construction inflation

### **North Central High School**



North Central High School DRAFT Plan 1/31/2020 (Operations Service Center/Transportation in yellow box) Edition 10/24/2019

#### 2020 Proposed Referendum Scope (in Red) Construction Timeline: TBD \$ 128,021,000

### **Capacity/ Educational Effectiveness**

- Expand parking
- New West Gym (Supports physical education and health classes, extra/co-curricular activities and after school sports practices and conditioning)
- Relocate Wrestling Room to New West Gym expansion and renovate PE and athletic locker rooms
- Additional instructional casework replacement
- Convert additional departmental offices into instructional space

### Safety, Security, and Code Compliance

- Relocate Main Office to monitor visitor and bus entry
- Modify drives to separate cars and buses to improve site safety
- Interior and exterior signage upgrades
- Elevator upgrades
- Improve sightlines/visibility in PE Locker Rooms
- Athletic facilities and site renovations
- Stadium renovations (New running track, home and visitor bleachers and support)

### **Healthy Learning Environment**

- Additional mechanical upgrades
- LED lighting and ceiling replacements
- Additional finish and locker upgrades
- Kitchen upgrades
- Additional furniture replacements

#### Technology

- Additional equipment (network and security infrastructure)
- 2016 items in red to be included with 2020 Project Scope



				J. Ever	ett Light	Career	Center F	Project C	Costs				
Assessment Score		Goo	d (A)			Avera	ige (C)			Poo	r (F)		
	а	b	C	d	а	b	с	d	а	b	С	d	
Code	Capacity/ Educational Effectiveness	Safety, Security and Code Compliance	Healthy Learning Environment	Technology	Capacity/ Educational Effectiveness	Safety, Security and Code Compliance	Healthy Learning Environment	Technology	Capacity/ Educational Effectiveness	Safety, Security and Code Compliance	Healthy Learning Environment	Technology	Scope Totals
AR-16	\$0	\$0	\$0	\$0	\$400,000	\$0	\$4,067,000	\$0	\$344,000	\$1,118,000	\$634,000	\$684,000	\$7,247,000
ASU-20	\$0	\$0	\$0	\$0	\$0	\$0	\$171,000	\$0	\$0	\$0	\$4,455,000	\$0	\$4,626,000
AS-20	\$0	\$0	\$0	\$0	\$2,225,000	\$13,000	\$185,000	\$0	\$0	\$992,000	\$1,736,000	\$66,000	\$5,217,000
AF-20	\$0	\$0	\$0	\$0	\$0	\$0	\$0	\$0	\$0	\$0	\$0	\$0	\$0
Code Totals	\$0	\$0	\$0	\$0	\$2,625,000	\$13,000	\$4,423,000	\$0	\$344,000	\$2,110,000	\$6,825,000	\$750,000	
Assessment Totals		\$	0		-	\$7,06	51,000			\$10,0	29,000		
Project Total Before Inflation	\$17.090.000												











J. Everett Light Career Center 2020



### J. Everett Light Career Center Project Scope List

	8					🗅 🚺 27 JQOL 🎎			
Project #	Assessment Score	Code	Scope Description	Project Description	Baseline (2019)				
					Recommended	Removed			
JEL-00	Average (C)	а	AR-16	General Conditions/General Requirements	\$400,000				
JEL-01	Poor (F)	а	AR-16	Renovate Locker Rooms & South Restrooms	\$344,000				
JEL-03	Poor (F)	b	AR-16	New Secure Entrance	\$596,000				
JEL-04	Poor (F)	b	AR-16	Upgrade Fire Alarm	\$396,000				
JEL-06	Poor (F)	b	AR-16	Intercom System Improvements	\$126,000				
JEL-08	Average (C)	с	AR-16	Increase Capacity of Electrical Service	\$44,000				
JEL-09	Average (C)	с	AR-16	Replace Domestic Water Piping	\$1,045,000				
JEL-13	Average (C)	с	AR-16	Replace Interior Lighting with LED	\$1,761,000				
JEL-14	Average (C)	с	AR-16	Remove Wall Coverings from Corridor and Replace Carpet	\$718,000				
JEL-11	Average (C)	с	AR-16	Renovate Restrooms/Replace Fixtures	\$499,000				
JEL-12	Poor (F)	с	AR-16	Replace Single Pane Windows	\$634,000				
JEL-16	Poor (F)	d	AR-16	Technology Improvements for Infrastructure, Equipment and Classroom Technology - Partial	\$684,000				
JEL-103	Average (C)	а	AS-20	Renovate Music/Sound and Digital Arts Classrooms		\$590,000			
JEL-104	Average (C)	а	AS-20	Renovate space in Auto shop into Classroom for Cosmetology - Includes 60 corridor lockers		\$160,000			
JEL-105	Average (C)	a	AS-20	Culinary Freezer/Cooler		\$133,000			
JEL-110	Average (C)	a	AS-20	Expand Auto Shop		\$670,000			
JEL-112	Average (C)	a	AS-20	General Conditions/General Requirements	\$2,225,000				
JEL-303	Average (C)	b	AS-20	New Exterior Fence around Auto Storage	\$13,000				
JEL-05	Poor (F)	b	AS-20	New Fire Sprinkler System	\$992,000				
JEL-10	Average (C)	c	AS-20	Partial Under Slab Sanitary Piping Remediation - (Allowance Amount)	\$185,000				
JEL-07	Poor (F)	с	AS-20	Replace Rooftop Air Handlers	\$1,736,000				
JEL-111	Average (C)	d	AS-20	Technology for Auto Shop Addition		\$281,000			
JEL-116	Poor (F)	d	AS-20	Technology Improvements for Infrastructure, Equipment and Classroom Technology - Partial	\$66,000				
JEL-200	Average (C)	с	ASU-20	Storm System (Disconnected from roof drains)	\$40,000				
JEL-202	Average (C)	c	ASU-20	Replace Water Heater	\$131,000				
JEL-209	Average (C)	c	ASU-20	Replace Roofing (Will still be under Warranty)		\$4,050,000			
JEL-201	Poor (F)	с	ASU-20	New Grease Trap and Hair/Lint/Solids Interceptor	\$133,000				
JEL-203	Poor (F)	с	ASU-20	Add Backflow Reventers on Incoming Domestic System	\$32,000				
JEL-204	Poor (F)	с	ASU-20	Replace all HVAC Controls	\$801,000				
JEL-205	Poor (F)	с	ASU-20	Replace VAV Boxes	\$2,391,000				
JEL-206	Poor (F)	с	ASU-20	Replace Exhaust Fans	\$335,000				
JEL-207	Poor (F)	с	ASU-20	Stand Alone Computer Room A/C Unit in Data Center	\$66,000				
JEL-208	Poor (F)	c	ASU-20	Replace Existing Electrical Panelboards	\$664,000				
JEL-210	Poor (F)	c	ASU-20	Insulate Pipe Hangers between JEL and NCHS	\$33,000				



2016 Referendum Scope (in Black) Construction Timeline: 2022–2024 \$ 7,247,000

### **Capacity/ Educational Effectiveness**

- Renovate Locker Rooms to accommodate both boys and girls
- Create new Restrooms at the south end of the building

### Safety, Security, and Code Compliance

- Renovations to create secure entrance
- Upgrade fire alarm system
- · Add fire sprinkler system
- Intercom system improvements

#### **Healthy Learning Environment**

- Replace rooftop air handlers
- Increase capacity of electrical service
- Replace domestic water piping
- Resolve under slab sanitary piping issues
- Renovate restrooms
- Replace single pane windows
- Replace interior T-12 lighting with LED
- Remove wall coverings from corridor walls, remove and replace carpet
- Interior and exterior door replacements
- Furniture upgrades (Partial)

### Technology

 Technology improvements for infrastructure, equipment and classroom technology (Partial)

Items in red removed due to construction inflation

### J. Everett Light Career Center

### 86<sup>th</sup> Street



Edition 10/24/2019

2020 Proposed Referendum Scope (in Red) Construction Timeline: TBD \$ 13,070,000

### **Capacity/ Educational Effectiveness**

### Safety, Security, and Code Compliance

- Create connection entry to High School
- Classrooms safety door hardware upgrades
- Security devices (Security cameras and notification systems)
- Interior and exterior signage upgrades

### **Healthy Learning Environment**

- · Additional plumbing upgrades
- Additional HVAC upgrades
- Additional Electrical upgrades

### Technology

Additional equipment (network and security infrastructure)

2016 items in red to be included with 2020 Project Scope



				East	wood Mi	iddle Scl	hool Pro	ject Cos	ts				
Assessment Score		Goo	d (A)			Avera	ge (C)		Poor (F)				
	а	b	С	d	а	b	С	d	а	b	С	d	
Code	Capacity/ Educational Effectiveness	Safety, Security and Code Compliance	Healthy Learning Environment	Technology	Capacity/ Educational Effectiveness	Safety, Security and Code Compliance	Healthy Learning Environment	Technology	Capacity/ Educational Effectiveness	Safety, Security and Code Compliance	Healthy Learning Environment	Technology	Scope Totals
AR-16	\$0	\$0	\$0	\$0	\$0	\$0	\$0	\$0	\$0	\$0	\$0	\$0	\$0
ASU-20	\$0	\$0	\$0	\$0	\$0	\$0	\$0	\$0	\$0	\$0	\$584,000	\$0	\$584,000
AS-20	\$0	\$0	\$0	\$0	\$2,038,000	\$116,000	\$486,000	\$0	\$0	\$1,790,000	\$1,489,000	\$0	\$5,919,000
AF-20	\$0	\$0	\$0	\$0	\$0	\$0	\$0	\$0	\$0	\$2,497,000	\$398,000	\$0	\$2,895,000
Code Totals	\$0	\$0	\$0	\$0	\$2,038,000	\$116,000	\$486,000	\$0	\$0	\$4,287,000	\$2,471,000	\$0	
Assessment Totals	\$0 \$2,640,000 \$6,758,000												
Project Total Before Inflation		\$9,398,000											









### Eastwood Middle School Project Scope List

WASHIN TOWNSHIP S	GTON	Luo				27 JQOL
Project #	Assessment Score	Code	Scope Description	Project Description	Baselin	e (2019)
			_		Recommended	Removed
EMS-01			AR-16		\$0	\$0
EMS-108	Good (A)	а	AS-20	Enclose Digital Recording Lab		\$53,000
EMS-115	Good (A)	а	AS-20	Add Gathering Stair		\$64,000
EMS-116	Good (A)	а	AS-20	Wood Trim on Stairs		\$29,000
EMS-102	Average (C)	а	AS-20	Add Stage Lighting	\$133,000	
EMS-103	Average (C)	а	AS-20	Add Stage Curtains	\$66,000	
EMS-104	Average (C)	а	AS-20	Add Bleachers to Cafetorium	\$183,000	
EMS-110	Average (C)	а	AS-20	Add Science Casework	\$69,000	
EMS-111	Average (C)	а	AS-20	Add Display Cases		\$64,000
EMS-112	Average (C)	а	AS-20	Add Wall Cabinets in Computer Tech		\$4,000
EMS-113	Average (C)	а	AS-20	Add Tall Cabinets in Art Storage	\$4,000	. ,
EMS-114	Average (C)	a	AS-20	Add Base Cabinets and Counter on West Wall of Staff Lounge		\$5,000
EMS-118	Average (C)	a	AS-20	Add Operable Partitions in LGI	\$155,000	
EMS-126	Average (C)	a	AS-20	General Conditions/General Requirements	\$1,428,000	
EMS-101	Good (A)	b	AS-20	Add Column Wraps around Exposed Columns (Classroom Wing)	+ ., .==,	\$125,000
EMS-105	Good (A)	b	AS-20	Add Wood Detailing to Stage Front		\$11,000
EMS-107	Average (C)	b	AS-20	Replace Existing Doors in Kitchen (3)	\$24,000	
EMS-119	Average (C)	b	AS-20	Add Main Entry Canopy (Partial)	+= .,	\$236,000
EMS-120	Average (C)	b	AS-20	Add Main Entry Canopy (Full Extension - Add to Partial Number)		\$472.000
EMS-121	Average (C)	b	AS-20	Add East Bus Canopies		\$291,000
EMS-122	Average (C)	b	AS-20	Replace Exterior Doors (5)	\$27.000	\$201,000
EMS-122	Average (C)	b	AS-20	Add Ramp to Exterior Platform Access	\$51,000	
EMS-314	Average (C)	b	AS-20	Add New Man Door to the East	\$14,000	
EMS-309	Poor (F)	b	AS-20	Add Automation at Bus Gates	φ14,000	\$65.000
EMS-309	Poor (F)	b	AS-20 AS-20	Asphalt Repairs at Bus Barn		\$68,000
EMS-313	Poor (F)	b	AS-20 AS-20	Demo Existing and Add New Bleachers in East Gym	\$452.000	\$00,000
EMS-315	Poor (F)	b	AS-20	Refinish/Replace Gym Floors (East Gym Floor Replaced)	\$253,000	
EMS-315	Poor (F)	b	AS-20 AS-20	Replace Bleachers in West Gym	\$166,000	
EMS-310	Poor (F)	b	AS-20 AS-20	Replace Smaller Section of Bleachers in East Gym	\$100,000	\$0
EMS-317	Poor (F)	b	AS-20 AS-20	Convert Platform and Storage to 2 Locker Rooms	\$213,000	φU
EMS-324	Poor (F)	b	AS-20 AS-20	Upgrade East Locker Room	\$213,000	
			AS-20 AS-20	10		
EMS-326 EMS-327	Poor (F)	b	AS-20 AS-20	Create PE Locker Corridor Upgrade West Locker Room	\$133,000	
EMS-327 EMS-106	Poor (F)	b	AS-20 AS-20	10	\$257,000	
	Average (C)	c		Acoustical Wall and Ceiling Panels for Cafetorium	\$66,000	
EMS-109	Average (C)	c	AS-20	Acoustical Wall and Ceiling Panels for Music Area	\$74,000	
EMS-117	Average (C)	c	AS-20	Replace HVAC Unit in Kitchen	\$343,000	
EMS-124	Average (C)	c	AS-20	Paint Penthouses	\$3,000	
EMS-308	Poor (F)	с	AS-20	Add Baseball Parking Lot	<b>0</b> 440.000	\$829,000
EMS-319	Poor (F)	c	AS-20	Replace HVAC Unit Gym (Locker Rooms)	\$412,000	
EMS-320	Poor (F)	с	AS-20	Replace HVAC Unit Gym (West Gym)	\$486,000	
EMS-321	Poor (F)	С	AS-20	Replace HVAC Unit Gym (East Gym)	\$591,000	
EMS-300	Poor (F)	c	ASU-20	Site Improvement - Drainage	\$584,000	
EMS-311	Poor (F)	c	ASU-20	New Parking Lot (Bus Garage Location if Bus Parking off Site)		\$708,000
EMS-329	Good (A)	а	AF-20	Mobile Team Cages for Storage		\$30,000



### Eastwood Middle School Project Scope List

SCHMIDT	POWERS	9	<u>ko</u> so	27	JQOL	REITANO
o crititio t	CONTRACTION CONFIDE	Peri Aller				

Project #	Assessment Score	Code	Scope Description	Project Description	Baseline (2019)		
		an gal			Recommended	Removed	
EMS-328	Average (C)	а	AF-20	Replace Flagpole at Fields		\$4,000	
EMS-322	Poor (F)	а	AF-20	Wrestling Room Addition	-	\$868,000	
EMS-323	Poor (F)	а	AF-20	Move Fitness to Old Wrestling Room		\$104,000	
EMS-301	Poor (F)	b	AF-20	Softball Field Improvements	\$394,000		
EMS-302	Poor (F)	b	AF-20	Baseball Field Improvements	\$282,000		
EMS-303	Poor (F)	b	AF-20	Football and Track Improvements	\$882,000		
EMS-304	Poor (F)	b	AF-20	Soccer Field Improvements	\$292,000		
EMS-305	Poor (F)	b	AF-20	Tennis Court Improvements	\$647,000		
EMS-330	Poor (F)	b	AF-20	Tennis Court Improvements - Resurface Existing		\$332,000	
EMS-306	Poor (F)	с	AF-20	New Concessions Baseball		\$398,000	
EMS-307	Poor (F)	с	AF-20	New Concessions Football	\$398,000		
EMS-318	Poor (F)	c	AF-20	Add water line to the concession stand		\$26,000	



#### 2016 Referendum Scope (in Black) Construction Timeline: 2019–2021 \$31.201.529

#### **Capacity/ Educational Effectiveness**

- Renovations to provide appropriate Special Education Classrooms
- Small two-story classroom addition to increase building capacity
- Performing Arts renovations
- Expand Cafeteria and serving line
- Renovate Media Center
- Improve Science Labs

### Safety, Security, and Code Compliance

- Additions and renovations to create a secure entrance
- Add fire sprinkler system
- Upgrade fire alarm system
- Intercom system improvements
- Upgrade security cameras system
- Improvements to site circulation for safety

#### **Healthy Learning Environment**

- Replace HVAC system in classroom areas
- Replace chiller ice storage system
- Replace domestic water piping
- Replace roofing system
- Renovate Restrooms
- Renovate Corridors and replace lockers
- Renovate PE Locker Room
- Replace wall and floor finishes
- Furniture upgrades (Partial)

### Technology

 Technology improvements for infrastructure, equipment and classroom technology

Items in red removed due to construction inflation

### **Eastwood Middle School**

### 62<sup>nd</sup> Street



2020 proposed referendum construction scope will occur with minimal disruption to daily school operations. The majority of the scope is isolated interior scope and exterior work.

Edition 10/24/2019

2020 Proposed Referendum Scope (in Red) Construction Timeline: TBD \$ 9,912,000

#### Capacity/ Educational Effectiveness

- Add bleacher seating to Cafetorium
- Add operable partitions to LGI
- · Additional instructional casework replacement
- · Add lighting and curtains to Stage

#### Safety, Security, and Code Compliance

- Improve sightlines/visibility in Locker Rooms
- Replace Gym bleachers
- Athletic facilities & site renovations
- Bus Barn demolition and site restoration
- Provide ramp to back of performance platform for set delivery

#### **Healthy Learning Environment**

- Add acoustical wall and ceiling treatments to
  Music Rooms and Cafetorium
- Additional HVAC upgrades (Kitchen and Gyms)
- Additional furniture replacements

### Technology

Additional equipment (network and security infrastructure)

2016 items in red to be included with 2020 Project Scope



	Northview Middle School Project Costs													
Assessment Score		Goo	d (A)		Average (C)				Poor (F)					
	а	b	С	d	а	b	С	d	а	b	С	d		
Code	Capacity/ Educational Effectiveness	Safety, Security and Code Compliance	Healthy Learning Environment	Technology	Capacity/ Educational Effectiveness	Safety, Security and Code Compliance	Healthy Learning Environment	Technology	Capacity/ Educational Effectiveness	Safety, Security and Code Compliance	Healthy Learning Environment	Technology	Scope Totals	
AR-16	\$0	\$0	\$0	\$0	\$0	\$0	\$0	\$0	\$0	\$0	\$0	\$0	\$18,783,000	
ASU-20	\$0	\$0	\$0	\$0	\$0	\$0	\$0	\$0	\$0	\$0	\$0	\$0	\$0	
AS-20	\$0	\$0	\$0	\$0	\$0	\$0	\$0	\$0	\$0	\$0	\$0	\$0	\$46,981,711	
AF-20	\$0	\$0	\$0	\$0	\$0	\$0	\$0	\$0	\$0	\$0	\$0	\$0	\$0	
Code Totals	\$0	\$0	\$0	\$0	\$0	\$0	\$0	\$0	\$0	\$0	\$0	\$0		
Assessment Totals		\$	0		\$0				\$0					
Project Total Before Inflation		\$65,764,711												











Northview Middle School 2020



# Northview Middle School Project Scope List



Project #	Assessment	Code	Scope Description	Project Description	Baseline (2019)		
		-			Recommended	Removed	
NVM-01			AR-16	2016 Scope Funding - New Building & Site Construction	\$18,783,000		
NVM-100			AS-20	Additional 2020 Costs for New Building & Site Construction	\$46,981,711		



2016 Referendum Scope (in Black) Construction Timeline: TBD \$18,783,000

### **Capacity/ Educational Effectiveness**

Safety, Security, and Code Compliance

**Healthy Learning Environment** 

Technology

2016 construction referendum funds allocated to Northview Middle School will be used to construct a new Northview Middle School site at 91st & College along with 2020 construction referendum funds.

### **New Northview Middle School**



New Northview Middle School to be constructed at 91St & College

WASHINGTON TOWNSHIP SCHOOLS

2020 Proposed Referendum Scope (in Red) Construction Timeline: TBD \$ 53,400,000

Capacity/ Educational Effectiveness

Safety, Security, and Code Compliance

Healthy Learning Environment

Technology

- New Northview Middle School to designed to meet the district's educational specifications for equity across all district schools in the above ares: Capacity/Educational Effectiveness, Safety, Security, and Code Compliance, Healthy Learning Environment and Technology.
- New building to be designed for 1050 student enrollment and new educational space will align with newly renovated Eastwood and Westlane Middle Schools.



				Wes	stlane Mi	ddle Sch	nool Proj	ject Cos	ts				
Assessment Score		Goo	d (A)			Avera	ge (C)		Poor (F)				
	а	b	C	d	а	b	С	d	а	b	С	d	
Code	Capacity/ Educational Effectiveness	Safety, Security and Code Compliance	Healthy Learning Environment	Technology	Capacity/ Educational Effectiveness	Safety, Security and Code Compliance	Healthy Learning Environment	Technology	Capacity/ Educational Effectiveness	Safety, Security and Code Compliance	Healthy Learning Environment	Technology	Scope Totals
AR-16	\$0	\$0	\$0	\$0	\$0	\$0	\$0	\$0	\$0	\$0	\$0	\$0	\$0
ASU-20	\$0	\$0	\$0	\$0	\$0	\$0	\$0	\$0	\$0	\$0	\$359,000	\$409,524	\$768,524
AS-20	\$0	\$0	\$0	\$0	\$4,252,000	\$871,000	\$940,000	\$0	\$0	\$805,000	\$96,000	\$0	\$6,964,000
AF-20	\$0	\$0	\$0	\$0	\$0	\$0	\$398,000	\$0	\$0	\$2,113,000	\$0	\$0	\$2,511,000
Code Totals	\$0	\$0	\$0	\$0	\$4,252,000	\$871,000	\$1,338,000	\$0	\$0	\$2,918,000	\$455,000	\$409,524	
Assessment Totals		\$	60		\$6,461,000				\$3,782,524				
Project Total Before Inflation		\$10,243,524											











## Westlane Middle School Project Scope List

Project #	Assessment Score	Code	Scope Description	Project Description	Baseline (2019)			
					Recommended	Removed		
WMS-01		I	AR-16		\$0			
WMS-117	Good (A)	а	AS-20	Add Gathering Stair		\$93,000		
WMS-110	Good (A)	а	AS-20	Enclose Digital Recording Lab		\$33,000		
WMS-319	Average (C)	a	AS-20	Create Fitness Room	\$208,000			
WMS-315	Average (C)	а	AS-20	Create Health Classroom/Hospitality Room		\$179,000		
WMS-314	Average (C)	а	AS-20	Convert Exterior Storage to Interior Building Storage	\$19,000			
WMS-129	Average (C)	a	AS-20	General Conditions/General Requirements	\$1,075,000			
WMS-120	Average (C)	a	AS-20	Paint/ Seal Exterior Envelope of Existing Penthouses	\$3,000			
WMS-116	Average (C)	a	AS-20	Add Base Cabinets and Counter in Staff Lounge		\$5,000		
WMS-115	Average (C)	а	AS-20	Add Tall Cabinets in Art Storage		\$4,000		
WMS-114	Average (C)	а	AS-20	Add Display Cases		\$64,000		
WMS-113	Average (C)	а	AS-20	Add Science Casework	\$50,000			
WMS-112	Average (C)	а	AS-20	Music Room Renovations - (Increase size)	\$915,000			
WMS-109	Average (C)	a	AS-20	Renovations to Media Center	\$832,000			
WMS-105	Average (C)	а	AS-20	Add Bleachers to Cafetorium	\$166,000			
WMS-104	Average (C)	a	AS-20	Add Stage Curtains	\$79,000			
WMS-103	Average (C)	а	AS-20	Add Stage Lighting	\$133,000			
WMS-102	Average (C)	a	AS-20	Renovate Existing Art Classroom		\$202,000		
WMS-101	Average (C)	a	AS-20	Renovate Foreign Language, Avid, Flex Classrooms and Special Ed office	\$772,000			
WMS-106	Good (A)	b	AS-20	Add Wood Detailing to Stage Front		\$10,000		
WMS-124	Average (C)	b	AS-20	Add Ramp to Exterior Platform Access	\$51,000			
WMS-318	Average (C)	b	AS-20	Create 4 Locker Rooms/Offices	\$538,000			
WMS-317	Average (C)	b	AS-20	Create PE Locker Corridor	\$155,000			
WMS-308	Average (C)	b	AS-20	Add Automation at Bus Gates		\$65,000		
WMS-123	Average (C)	b	AS-20	Replace Exterior Doors	\$74,000			
WMS-118	Average (C)	b	AS-20	Add Main Entry Canopy		\$472,000		
WMS-108	Average (C)	b	AS-20	Replace Existing Doors in Kitchen	\$53,000			
WMS-312	Poor (F)	b	AS-20	Refinish Gym Floors (Replace North Gym Floor and Partial South Gym Floor)	\$180,000			
WMS-311	Poor (F)	b	AS-20	Replace Bleachers in South Gym	\$173,000			
WMS-310	Poor (F)	b	AS-20	Replace Bleachers in North Gym	\$452,000			
WMS-309	Poor (F)	b	AS-20	Asphalt Repairs at Bus Barn		\$84,000		
WMS-313	Average (C)	С	AS-20	Renovate Restrooms to the East of the Main Gym	\$268,000			
WMS-127	Average (C)	С	AS-20	Controls	\$55,000			
WMS-126	Average (C)	С	AS-20	Replace all Existing Air Handling Units	\$359,000			
WMS-122	Average (C)	с	AS-20	North Façade Re-work to match New Additions		\$300,000		
WMS-119	Average (C)	с	AS-20	Add East Bus Canopies		\$291,000		
WMS-111	Average (C)	С	AS-20	Acoustical Wall and Ceiling Panels for Music Area	\$46,000			
WMS-107	Average (C)	С	AS-20	Acoustical Wall and Ceiling Panels for Cafetorium	\$57,000			
WMS-121	Average (C)	С	AS-20	Add Operable Partitions in LGI	\$155,000			
WMS-128	Poor (F)	С	AS-20	Renovate Men's Restroom by Band	\$96,000			
WMS-320	Poor (F)	с	ASU-20	New Parking Lot (Bus Garage Location if Bus Parking off Site)		\$542.000		



## Westlane Middle School Project Scope List

Project #	Assessment Score	Code	Scope Description	Project Description	Baseline (2019)	
					Recommended	Removed
WMS-300	Poor (F)	С	ASU-20	Site Improvements - Drainage	\$359,000	
WMS-200	Poor (F)	d	ASU-20	WIFI & Cameras - Site Technology	\$409,524	
WMS-316	Average (C)	а	AF-20	Expand Concessions/Create 2 Offices		\$183,000
WMS-305	Poor (F)	b	AF-20	Tennis Court Improvements	\$647,000	
WMS-304	Poor (F)	b	AF-20	Soccer Field Improvements	\$498,000	
WMS-303	Poor (F)	b	AF-20	Football and Track Improvements	\$968,000	
WMS-302	Poor (F)	b	AF-20	Baseball Field Improvements		\$614,000
WMS-301	Poor (F)	b	AF-20	Softball Field Improvements		\$481,000
WMS-307	Average (C)	С	AF-20	New Concessions Football	\$398,000	
WMS-306	Average (C)	С	AF-20	New Concessions Baseball		\$398,000



#### 2016 Referendum Scope (in Black) Construction Timeline: 2019–2021 \$ 29,557,079

### **Capacity/ Educational Effectiveness**

- Addition to increase number of Classrooms
- Renovations to increase Classroom sizes
- Renovations to provide appropriate Special Education Classrooms
- Increase number of Small Group Rooms and Instructional Support Spaces
- Update Science Labs
- Expand Cafeteria and serving line
- Renovate Media Center

#### Safety, Security, and Code Compliance

- · Additions and renovations to create secure entrance
- Intercom system improvements
- · Add fire sprinkler system
- Upgrade fire alarm system
- Upgrade security camera system
- · Improvements to site circulation for safety

### Healthy Learning Environment

- Replace roofing system
- Expand chiller plant
- · Replace floor and wall finishes
- Renovate PE Locker Rooms
- Renovate Restrooms
- Renovate former Industrial Arts
- Renovate Corridors and replace lockers
- Furniture upgrades (Partial)

#### Technology

 Technology improvements for infrastructure, equipment and classroom technology

Items in red removed due to construction inflation

### Westlane Middle School

### 73<sup>rd</sup> Street



2020 proposed referendum construction scope will occur with minimal disruption to daily school operations. The majority of the scope is isolated interior scope and exterior work.

Edition 10/24/2019 WASHINGTO

2020 Proposed Referendum Scope (in Red) Construction Timeline: TBD \$ 10,805,000

### **Capacity/ Educational Effectiveness**

- Add bleacher seating to Cafetorium
- Add operable partitions to LGI
- Add student Fitness Space
- Additional renovations to program spaces
- Increase size of Music Classrooms
- Additional instructional casework replacement
- Add lighting and curtains to Stage
- Add additional student Restrooms

### Safety, Security, and Code Compliance

- Improve sightlines/visibility in Locker Rooms
- Replace Gym bleachers
- · Athletic facilities and site renovations
- Bus Barn demolition and site restoration
- Provide ramp to back of performance platform for set delivery

### **Healthy Learning Environment**

- Add acoustical wall and ceiling treatments to Music rooms and Cafetorium
- Additional HVAC upgrades
- Additional furniture replacements

### Technology

Additional equipment (network and security infrastructure)

2016 items in red to be included with 2020 Project Scope